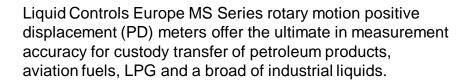


Specifications MS-75 Meter



Superior performance features

Low pressure drop – will operate on gravity flow or pump pressure.

Sustained accuracy – no metal-to-metal contact inside the measuring chamber means minimal wear and deterioration in accuracy over time, fewer recalibrations and a longer service life. Meters conform to NIST and International Weight and Measures accuracy requirements.

Wide viscosity range – LCE meters can accurately meter products from less than 30 SSU (1 cP) to 1500000 SSU (325000 cP).

Maximum adaptability - choice of stock or custom elbows/fittings provides unequaled mounting flexibility to meet widely varying installation requirements.

Industries served

LCE series SM meters are well-suited for use in industries requiring precise flow measurement and reliable, extended service life:

- Refined petroleum products
- Aviation fuels
- LPG
- Agricultural chemicals
- Paints and coatings
- Foods and beverages
- Petrochemicals
- Pharmaceuticals
- Cosmetics
- Printing inks
- Textiles

Accuracy/Performance

Repeatability

Mechanical registration: capable of 0.05% of reading over entire range Electronic registration: capable of 0.03% of reading over entire range

Linearity

Over 5:1 range

Mech. registration: capable of $\pm 0.125\%$ or better from max nom. flow rate Elect. registration: capable of $\pm 0.10\%$ or better from max. nom. flow rate

Over 10:1 range

Mech. registration: capable of $\pm 0.22\%$ or better from max. nom. flow rate Elect. registration: capable of $\pm 0.10\%$ or better from max. nom. flow rate

Over 40:1 range

Mech. registration: capable of $\pm 0.5\%$ or better from max. nom. flow rate Elect. registration: capable of $\pm 0.15\%$ or better from max. nom. flow rate

Temperature range

-40° F to 160° F (-40° C to 71° C)

Construction

Meter housing and rotors Cast aluminium (other metallurgies, available including brass, cast-iron and stainless steel)

Internal components Aluminium, Ni-Resist, stainless steel

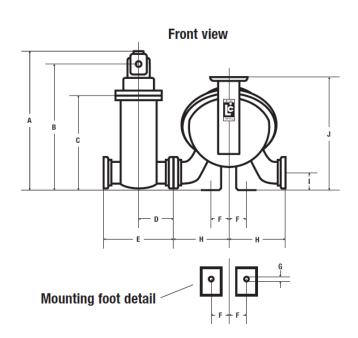
Seal materiale UL recognize component: Buna-N, Viton, Teflon

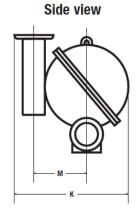
Bearings Carbon, Teflon, Ni-Resist

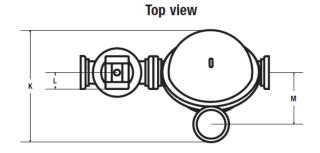
Dimensions: steel case flow meters

Note: Dimensions shown are not for construction use. Consult factory when certified

engineering prints are required.







Model	Flange size	Max nom. Flow rate	Working pressure	Net weight	Dimensions	Α	В	С	D
MS-75	4"	2650 I/min (700 GPM)	10,5 bar (150 PSI)	174,6 kg (385 lbs)	mm	762	691	526	178
					in	30	27.2	20.7	7
Dimensions	E	F	G	Н	1	J	K	L	M
mm	356	135	19	331	147	798	716	34	335
in	14	5.3	.75	13	5.8	31.4	28.2	3.3	13.2

Construction and application classes

LCE steel-case PD meters are suitable for metering a broad range of products as listed below. The appropriate meter class can be used to specify a desired meter by using the table on the next page of this publication.

Class	Description	Bearing Material	
1	Refined petroleum products	Ni-Resist	
2	Aviation and jet fuel	Ni-Resist	
7	Chlorinated solvents	Carbon	
8	Acid pH liquids includes: nitric, phosphoric, glacial acetic acids, citric juices, vinegar	Carbon	
10	LPG	Carbon	
14	Crude oil	Ni-Resist	
16	General solvents	Carbon	
37	Sodium Hydroxide solutions, high sulfur crude oil, alkaline pH liquids	Ni-Resist	



LIQUID CONTROLS EUROPE

Manufactured by SAMPI

A Unit of IDEX Corporation S.A.M.P.I. spa - Via Amerigo Vespucci, 1 55011 Altopascio (Lucca) - ITALY

Phone: +39 0583 24751 Fax: +39 0583 264748